


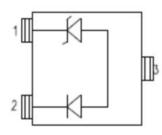
Technical Data Data Sheet N0292, Rev. B



S23LC03 THRU S23LC36 TVS ARRAY



Schematic & Pin Configuration



Description

The S23LCXX series of TVS array have been designed to provide unidirectional protection for sensitive electronics from damage due to voltage transients caused by electrostatic discharge (ESD), electrical fast transients (EFT), secondary lightning and other voltage-induced transient events. The device can be used to protect 1 unidirectional or interface line.

Features

- Protects 3.3,5,12,15,24,36V Components
- Unidirectional
- Ultra Low Capacitance 3 pF
- Low Leakage
- Provides Electrically Isolated Protection
- 300 W @ 8/20 us
- Protects 1 Line
- SOT-23 Packaging
- "-A" is an AEC-Q101 qualified device
- This is a Pb Free Device
- All SMC parts are traceable to the wafer lot
- Additional testing can be offered upon request

Mechanical Characteristics

- SOT-23 Surface Mount Package
- Approximate Weight: 0.015 grams
- PIN #1 Indicator: DOT on top of package
- Packaging: Tape and Reel Per EIA 481

Application

- RS-232, RS-422 & RS-423
- Cellular Handsets & Accessories
- Universal Serial Bus (USB) Port Protection
- Portable Electronics
- LAN/WAN Equipment
- Wireless Bus Protection

Maximum Ratings@T_A=25°C unless otherwise specified

Parameter	Symbol	Value	Units
Peak Pulse Power, 8/20 µs Wave shape	Р	300	W
Operating Temperature	TJ	-55 to +125	°C
Storage Temperature	T _{stg}	-55 to +150	°C
Lead Soldering Temperature	ΤL	260 (10 Sec.)	°C

- China Germany Korea Singapore United States •
- http://www.smc-diodes.com sales@ smc-diodes.com •



S23LC03 THRU S23LC36

Technical Data Data Sheet N0292, Rev. B

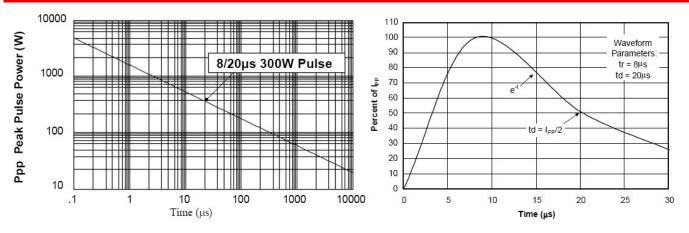


Electrical Characteristics@TA=25°C unless otherwise specified

Part Number	Device Code	Stand-off Voltage Vwm (V) Max	Breakdown Voltage V _{BR} @1mA (V) Min	Clamping Voltage Vc @ 1 A (V) Max	Leakage Current I _R @ Vwm (uA) Max	Capacitance (f = 1MHz) C @ 0V (pF) Max	Temperature Coefficient of V _{BR} a(V _{BR)} mv/°C Max
S23LC03	03L	3.3	4	8	200	3	-5
S23LC05	05L	5.0	6	10.8	20	3	3
S23LC12	12L	12.0	13.3	19	1	3	10
S23LC15	15L	15.0	16.7	25	1	3	13
S23LC24	24L	24.0	26.7	44	1	3	30
S23LC36	36L	36.0	40	60	1	3	-

* Pulse width < 300 μ s, duty cycle < 2%

Ratings and Characteristics Curves

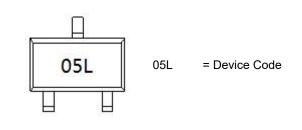


Ordering Information

Device	Package	Shipping
S23LC03 THRU S23LC36	SOT-23 (Pb-Free)	3000pcs / reel
S23LC03TR THRU S23LC36TR	SOT-23 (Pb-Free)	3000pcs / reel

For information on tape and reel specifications, including part orientation and tape sizes, please refer to our tape and reel packaging specification.

Marking Diagram



- China Germany Korea Singapore United States •
- http://www.smc-diodes.com sales@ smc-diodes.com •

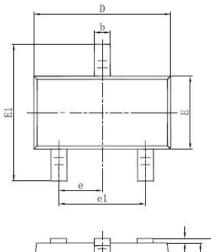


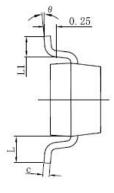
S23LC03 THRU S23LC36

RoHS 🗭

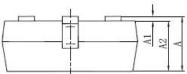
Technical Data Data Sheet N0292, Rev. B

Mechanical Dimensions SOT-23



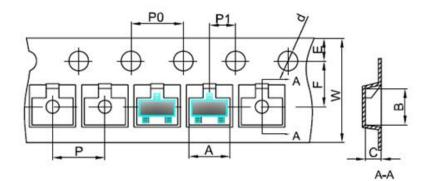


F



	Millim	neters	Inches		
SYMBOL	MIN.	MAX.	MIN.	MAX.	
А	0.890	1.150	0.035	0.045	
A1	0.000	0.100	0.000	0.004	
A2	0.900	1.050	0.035	0.041	
b	0.300	0.500	0.012	0.020	
с	0.076	0.170	0.003	0.007	
D	2.650	3.050	0.104	0.120	
E	1.190	1.400	0.047	0.055	
E1	2.100	2.550	0.083	0.100	
е	0.950 TYP.		0.037 TYP.		
e1	1.780	2.050	0.070	0.081	
L	0.550 REF.		0.022 REF.		
L1	0.300	0.500	0.012	0.020	
θ	0°	8°	0°	8°	

Carrier Tape Specification SOT-23



SYMBOL	Millimeters			
STMBOL	Min.	Max.		
Α	3.05	3.25		
В	2.67	2.87		
C	1.12	1.32		
d	1.40	1.60		
E	1.65	1.85		
F	3.40	3.60		
Р	3.90	4.10		
P0	3.90	4.10		
P1	1.90	2.10		
W	7.90	8.30		



Technical Data Data Sheet N0292, Rev. B



DISCLAIMER:

1- The information given herein, including the specifications and dimensions, is subject to change without prior notice to improve product characteristics. Before ordering, purchasers are advised to contact the SMC Diode Solutions sales department for the latest version of the datasheet(s).

2- In cases where extremely high reliability is required (such as use in nuclear power control, aerospace and aviation, traffic equipment, medical equipment, and safety equipment), safety should be ensured by using semiconductor devices that feature assured safety or by means of users' fail-safe precautions or other arrangement.

3- In no event shall SMC Diode Solutions be liable for any damages that may result from an accident or any other cause during operation of the user's units according to the datasheet(s). SMC Diode Solution assumes no responsibility for any intellectual property claims or any other problems that may result from applications of information, products or circuits described in the datasheets.
4- In no event shall SMC Diode Solutions be liable for any failure in a semiconductor device or any secondary damage resulting from use at a value exceeding the absolute maximum rating.

5- No license is granted by the datasheet(s) under any patents or other rights of any third party or SMC Diode Solutions.
6- The datasheet(s) may not be reproduced or duplicated, in any form, in whole or part, without the expressed written permission of SMC Diode Solutions.

7- The products (technologies) described in the datasheet(s) are not to be provided to any party whose purpose in their application will hinder maintenance of international peace and safety nor are they to be applied to that purpose by their direct purchasers or any third party. When exporting these products (technologies), the necessary procedures are to be taken in accordance with related laws and regulations..

http://www.smc-diodes.com - sales@ smc-diodes.com -